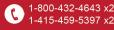


255 West End Avenue San Rafael, CA 94901 USA







Job Description

EMPLOYER INFORMATION

Employer Name: Beach Mart, Inc. - Nags Head, NC

DBA: Super Wings

Type of Business: Retail

Job location: 2229 S CROATAN HWY

Location type: Beach town

City: Nags Head

State: NC **Zip**: 27959

Website:

Why choose us?

Beach Mart owns more than 20 retail souvenir stores. These positions primarily focus on merchandising and customer service, 3 miniature golf courses, and a gas station along the Outer Banks of North Carolina; spreading out over 160 kilometers. If you enjoy the beach, sand, ocean, fresh air and outdoors, this is the place you want to be.

Cultural exchange activities

There are many events/festivals throughout the year to attend in the Outer Banks; Such as: music concerts, Woofstock to celebrate animals, holiday events, seafood festivals, air show, surfing contest, bike week and their Annual marathon. Visiting the lighthouses, Wright Brothers Museum, NC Aquarium and the Lost Colony are just a few of the many places to visit in the Outer Banks.

Position

Job title: Cashier, Stocker - Early

Job prerequisites: Students are to report to the corporate office upon arrival. You will be assigned to a store

and housing when you arrive. Please arrive at the office Monday through Friday between the hours of 8am-4pm. They are closed on the weekends. If you arrive outside of their business hours, you will need to stay overnight in a hotel, at your own expense. PLEASE NOTE THAT IF YOU ARE TRAVELING WITH A FRIEND, FAMILY OR GROUP OF FRIENDS THERE IS A HIGH CHANCE FOR YOU TO LIVE AND WORK SEPARATELY, SOMETIMES 50 MILES APART. THERE IS NO GUARANTEE FOR FRIENDS TO LIVE OR WORK TOGETHER. FAMILY CAN NOT WORK IN

THE SAME STORE LOCATION.

Job description: Must have prior paid work experience. By accepting this job, you understand that you will be

assigned to a store location and housing when you arrive at the main office. You will be assigned to 1 of the following towns upon arrival: Avon, Buxton, Corolla, Duck, Hatteras, Kill Devil Hills, Kitty Hawk or Nags Head. You will be trained and required to do one or all of the following: cashiering, stocking, pricing, folding merchandise, hanging clothes and cleaning both inside & outside the stores (outside limited to set up/tear down of displays & picking up trash/sweeping parking lot for cigarette butts) cleaning bathrooms. Males will have to do some heavy lifting, up to 30 kilos. There is also a Kart Attendant position at the Paradise Fun Park and Mini Golf Attendant at the 2 golf locations. Those jobs also require cleaning and customer service. Housing is mandatory for this employer. Please find attached the Beach

Mart Stores with their addresses.

English level required: Advanced

Hourly wage (before taxes): 10.00

Wage comments:

Position ID: 13966



- 255 West End Avenue San Rafael, CA 94901 USA
- I-800-432-4643 x2 I-415-459-5397 x2
- chiwt@chinet.org
- wt.chinet.org

Job Description

Position Information

Tips: No

Bonus: Yes

Bonus comments: Student MUST stay and work through the end date on the DS form, to qualify for the bonus.

Leaving before the end date, disqualifies the bonus.

Estimated hours per day: 6-8 Number of days per week: 5-6 Overtime: Slight

Overtime details: Any hours per week beyond 40 hours will be paid at time and a half.

Earliest start date: 5/1/2021 Latest start date: 5/25/2021 Earliest end date: 8/10/2021 Latest end date: 10/1/2021

Is the employer willing to hire couples? No Is the employer willing to hire group of γ_{es} friends?

Meals? No

Meals details:

Is a drug test required? No

Drug test comments:

Is employer interview required? No

Employer interview details: Students have to be interviewed by Alex or Wendie.

Do students complete an additional γ_{es} application upon arrival?

Possibility to find a second job in the area Yes

Second jobs require you to contact CHI at chiwt@chinet.org or 1-800-432-4643 to receive the required form. The new potential employer will need to complete it. Both you and the employer will need to sign and return it to CHI for approval. You can work with a new secondary employer ONLY AFTER you have received written authorization from CHI.

Additional comments regarding second job: Your job at Beach Mart comes first and takes priority over a second job. 2ND jobs must be

approved by CHI before you begin working that job. Please contact your Program Coordinator (Wendie Mewszel) for instructions on how to apply for the 2nd job.

When will work begin? As of the start date on your DS form

Arrival Instructions: YOU MUST GO TO BEACH MART'S CORPORATE OFFICE UPON ARRIVAL! CORPORATE OFFICE

ADDRESS IS: 2229 S CROATAN HWY, NAGS HEAD, NC, 27959. Once you arrive at Beach Mart's Corporate office, you will check in with Wendy or Gwen. You will then complete your new employee paperwork, receive your housing and store information and be driven to your location. YOU MUST ARRIVE INTO NORFOLK AIRPORT (ORF), VA BEFORE 1:00 PM! If you arrive into Norfolk, VA after 1:00 PM, you will not have enough time to travel to Nags Head before their corporate office closes at 4:00 PM. The Beach Mart Corporate office is only open Monday through Friday from 9 am to 4 pm; it is NOT open on Saturday or Sunday, or after 4:00 PM. If you arrive outside of these hours, their office will be closed. You will have to take a taxi to a motel and back to Beach Mart's office the following business day, all at your expense!

Is training required? Yes


Conditions of training: Training is paid at the same wage. The length of training depends on how quickly you learn

Location: Beach Mart - Corporate Address

Position: Cashier, Stocker - Early











Job Description

and are able to perform required duties at or above a satisfactory level.

Is there possibility to change positions? No

Uniform required? Yes

Does employer provide uniform? Yes

Cost of uniform: \$10 for 3 t-shirts

Is uniform refundable? No

Uniform provided details:

Do students need to purchase specific γ_{eS}

clothes or footwear?

If so, details for clothing: It's important to have comfortable shoes, that will provide support for standing several hours

per day. Sole inserts for shoes are also a good idea if you have flat feet or no arch in your

heel.

Grooming: Grooming requirements: NO facial piercings except earrings or bold or unnatural hair colors.

Uniform: Employer will provide t-shirt. You are free to wear shorts, jeans, pants or skirts. NO short shorts or mini skirts; must be conservative length. Sneakers are recommended because

of standing and walking long hours while working.

Important points of job: If you get a 2nd job, the other job must work around your schedule with Beach Mart.

Additional position information: Beach Mart has 3 fun park locations. If you are assigned to one of those locations, you will

work with bumper cars, mini golf, go karts. This job includes cleaning, giving instructions about the park rides and cashier duties. The other locations are beach stores, which will

include cashier, stocking and cleaning duties.

Housing Information

Housing name: 2021 - Beach Mart Housing **Housing address:** 2229 S CROATAN HWY

City: Nags Head **Phone:** (252) 480-0009

Fax:

Contact: Wendy Ray

Email: beachmartinc@gmail.com

Website:

Housing assisted by: Employer

Is student required to sign a separate γ_{es}

housing contract?

If so, contract details: Students must stay in company-provided housing. Students will be assigned housing after

their store location is assigned. Students are asked to read & sign a lease for the house or apartment where they will be living. This is for the protection of the student & employer. The

type of housing may be a house, condo or apartment depending on location.

Type of housing: House

Number of people to a room: 2-4

Bedrooms: 3-6
Bath: 2-4
Cost Type: Week

Cost Amount: \$100.00

Cost Details Rent is taken out of your paycheck each week.

Location: Beach Mart - Corporate Address Position: Cashier, Stocker - Early



255 West End Avenue San Rafael, CA 94901 USA







Job Description

Is housing cost deducted from paycheck? Yes

Is housing deposit required? Yes

Deposit amount: \$250

Housing deposit due date: See instructions

Instructions for deposit payment: The \$250 deposit is taken out of your paycheck in 3 installments.

Is housing deposit refundable? Yes

Conditions for deposit refund: The conditions to receive the refund are as follows: the house is left without damages, no trash

or food left in the house, clothes or personal belongings not left in the house, and the house is kept clean during your stay. If they have to call an exterminator, because of roaches (due to

not cleaning) the refund will also be effected.

Utilities included: Yes

If so, utilities details: All utilities are included.

Utilities estimated cost per month: 0

Is the housing mandatory? Yes

Can students find alternative housing $\ \ NO$

during their stay?

Method of transportation from housing to Walking

work site:

Transportation details: Housing for Beach Mart is provided. Each location will have housing either on the premises or

within 2 miles from the store location. Students can walk or ride a bike. You must check into the main office upon arrival. They are open Monday through Friday from 8am-4:30pm.

Additional housing features: The housing is fully furnished and has WIFI. Students will need to provide their own pillows

and linens.

Comments: Summer students will start arriving towards the end of your program. They will remain there

until the end of the summer.

Position: Cashier, Stocker - Early

Location: Beach Mart - Corporate Address

Page:



- 255 West End Avenue San Rafael, CA 94901 USA
- 1-800-432-4643 x2 1-415-459-5397 x2
- chiwt@chinet.org



Job Description

Location Area Information

Location type: Beach town
Location of work site best described as: Beach town

Location details: If you enjoy the sun, beach, reading, site seeing and lighthouses, this is the place for you. If

you're looking for a big city atmosphere, this is not the place for you. The only transportation

services are taxi or Uber.

Average daily temperature: 80 F & up; very humid Community or regional website: www.outerbanks.org

Nearest cities: Elizabeth City

Distance to nearest cities: 60 miles

What to wear: Swimsuit, shorts, tank tops, light jacket, jeans, t-shirts.

Position: Cashier, Stocker - Early

Available public transportation: Uber or Lyft

Public transportation access: Uber, Lyft, taxi

Accessible amenities (by walking or public transportation)

Food market: Yes

Shopping mall: No

Post office: Yes

Movie theater: Yes

Restaurants: Yes

Fitness center: No

Laundry: Yes

Internet café: Yes

Public library: Yes



255 West End Avenue San Rafael, CA 94901 USA



1-800-432-4643 x2 1-415-459-5397 x2





Job Description

Suggested Travel Information

Nearest international airport: Norfolk International Airport (ORF)

Nearest airport: Norfolk International Airport (ORF)

Transportation from airport to employer Taxi Services

and / or housing:

Nearest bus station (to the airport): Greyhound

Bus information (web site): www.greyhound.com

Nearest train information (to the airport): Amtrak

Train information (web site): www.amtrak.com

If participant arrives after hours suggested, Hotel in Norfolk, VA

overnight accomodation:

Cost per night: \$70 - \$125

Transportation to overnight accomodation: Taxi, Uber or Lyft

Transportations cost: Varies

Travel Instructions: YOU MUST GO TO BEACH MART'S CORPORATE OFFICE UPON ARRIVAL! CORPORATE OFFICE ADDRESS IS: 2229 S CROATAN HWY, NAGS HEAD, NC, 27959. Once you arrive at Beach Mart's Corporate office, you will check in with Wendy or Rikki, complete your new employee paperwork, receive your housing and store information and be driven to your location. YOU MUST ARRIVE INTO NORFOLK AIRPORT (ORF), VA BEFORE 1:00 PM! If you arrive into Norfolk, VA after 1:00 PM, you will not have enough time to travel to Nags Head before their corporate office closes at 4:00 PM. The office is only open Monday through Friday from 9 am to 4 pm; it is NOT open on Saturday or Sunday, or after 4:00 PM. If you arrive outside of these hours, their office will be closed. You will have to take a taxi to a motel and back to Beach Mart's office the following business day, all at your expense! Transportation Options from Norfolk Airport (ORF) to Beach Marts Corporate Office: 2229 S. Croatan Hwy., Nags Head, NC 27959: Brian Valentine: Transportation service to/from the Outer Banks. Email: briankvalentine@yahoo.com Phone: 757-770-2627 Need A Ride: Any time to/from Norfolk/Elizabeth City Contact Name: Derry Phone Number: 252-548-1544 email: needaride2013@gmail.com, Alan Bauman - Outer Banks Cab Club email: outerbankscabclub@yahoo.com, Dawn Goninan: 13-passenger van available for transportation to Norfolk Airport and Elizabeth City. Norfolk transport Phone: 252-207-3309 Email: dawngoninan@gmail.com

Social Security Information

Does the company require students to have NO Social Security number before arriving to

the work place?

Does the company provide Social Security γ_{es} application assistance?

If so, details: The Beach Mart office will contact students, when it's their turn to apply. They make trips

every Tuesday to Elizabeth City. There is no cost to the student.

Where is the closest Social Security office? 1865 WestCity Dr., Elizabeth City, NC

How far is the Social Security office from the 1 hour

work place?

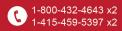
Specific instructions: Make sure to read your student handbook and to take all of your documents with you. If you fail to take all of the required documents with you, you will have to travel back to Social

Security on another day at your own expense.

Location: Beach Mart - Corporate Address Position: Cashier, Stocker - Early 6



255 West End Avenue San Rafael, CA 94901 USA







Job Description

Location: Beach Mart - Corporate Address Position: Cashier, Stocker - Early

Beach Mart, Inc. - Nags Head, NC

Males also will be lifting and moving large boxes, so you should have a medium to large build and be able to carry upwards of 23 kilos. You may also on occasion be required to climb a ladder inside of the store to reset clothing displays on the walls. Most boxes range in sizes from 12"x24" to 36"x36". You will have to be able to lift and carry these boxes without assistance. Males may also have additional duties transporting stock from offsite storage to the various stores (this means you would ride as a passenger in a van with a supervisor).

Transportation

There is no public transportation available in the Outer Banks. Most J1 students share the cost of taxis, share rides with co-workers, or use bikes to get around. **Beach Mart students**: YOU MUST ARRIVE INTO NORFOLK AIRPORT (ORF), VA BEFORE 1:00 PM! If you arrive into Norfolk, VA after 1:00 PM, you will not have enough time to travel to Nags Head before the corporate office closes at 4:30 PM. The Beach Mart Corporate office is only open Monday through Friday from 9 am to 4 pm; it is NOT open on Saturday or Sunday, or after 4:30 PM. If you arrive outside of these hours, their office will be closed. You will have to take a taxi to a motel and back to Beach Mart's office the following business day, at your expense! Make sure you have your transportation arranged BEFORE you arrive at the airport/bus station.

Airports

There is no scheduled air service directly to the Outer Banks. **Norfolk International Airport (ORF)** is the closest airport to the Outer Banks, and is located 60 miles from Kitty Hawk, NC. Additional nearby airports are Newport News/Williamsburg International Airport (PHF) which is 2.5 hours away, Richmond, Virginia, which is 3 hours; and Raleigh-Durham (RDU), 3.5 hours. Washington Dulles Airport (IDA) is 4.5 hours from the Outer Banks.

Bus

The nearest bus station is in Elizabeth City, approximately 50 miles from Kitty Hawk. Greyhound provides service to Elizabeth City from major cities and airports: https://www.greyhound.com

Shuttle and Taxi Services

If you are arranging your own transportation from the airport or bus station, try to coordinate with other students arriving on the same day to split costs.

Alan Bauman:

Outer Banks Cab Club

Outerbankscabclub@yahoo.com

\$25 per student to Nags Head (Beach Mart students) \$50 per student to Corolla (Corolla Foods students)

Need A Ride:

Any time to/from Norfolk/Elizabeth City

Contact Name: Derry LaBarge Phone Number: 252-548-1544 email: needaride2013@gmail.com

Dawn Goninan:

13-passenger van available for transportation to Norfolk Airport and Elizabeth City. Norfolk transport is \$75 for the first person and \$25 for each additional person. Elizabeth City is \$40 for the first person and \$15 for each additional person.

Phone: 252-207-3309 Email: dawngoninan@gmail.com

Brian Valentine:

Email: briankvalentine@yahoo.com

Phone: 757-770-2627

CULTURAL HOMESTAY INTERNATIONAL



Welcome Letter

WORK & TRAVEL

Dear Student,

Hello and Welcome! We are so happy that you will be visiting our country. Work & Travel can be difficult, especially in the beginning, but we believe you will find your experience rewarding and unforgettable. CHI is here to help! Please read carefully through this Welcome Letter.

My name is Wendie Mewszel, South Atlantic Region – Regional Assistant Manager, for Cultural Homestay International (CHI). I will be happy to answer any questions you might have and I will also be available throughout your stay to assist with any problems that may occur. Please remember to check your email daily for important communications.

You must stay in contact with your CHI representative.

Warm Travel Wishes.

Wendie Mewszel

Please read the CHI Student Handbook, which you should have received at orientation or from your student agency. You are responsible for following all rules in this handbook. The rules are in place for your health, safety, and welfare. Failure to follow the rules may result in a participant's negative program status.

Be Prepared

- Make photocopies of important documents and leave a copy with loved ones.
- Back up your digital photos, in case your phone is stolen or broken.
- Leave things you could not bear to lose at home.
- Bring your welcome letter, your important documents, two extra sets of clothes and your necessary medicine in your carry- on luggage. Checked luggage is often lost. The airline will deliver your bag to your US housing or employer once found, but it could take 3 or 4 days.
- *If your luggage is lost, send it to your employers address to ensure delivery.

• You are required to bring \$1000 with you from your country. We recommend you bring \$1200. The first few weeks of Work & Travel you will need these funds to establish yourself in a new country. You will need to pay your housing deposit, pay a week or two of rent, buy a sim card, purchase pillows, sheets, and blankets, food, uniforms, a bicycle, or have transportation money. It takes a few weeks to start working, be trained, become integrated into the schedule and get your first paycheck. You will be nervous and out of money when your first paycheck arrives. Be prepared, you are moving to another country.

Be Safe

- Exercise adequate discretion, stay aware of your belongings, and avoid putting yourself into risky situations (such as unlit, deserted areas at night).
- Open a bank account, on the first day you check into your US housing, to keep the recommended \$1200 you brought from your country safe and secure. You will need this money. Never keep large amounts of money in your student housing no matter how much your trust your roommates.
- Once in the United States, never carry large amounts of money. You will have a debit card from the bank, if lost, this can always be cancelled. Do not give your PIN (personal identification number) to anyone. If you lose your cash, it cannot be replaced.
- Once in the United States, never carry your important documents or valuables to work. Keep your
 documents, including passport, safely hidden in your room. Never give your passport or documents to
 anyone (such as a landlord or employer) to keep. It is illegal for anyone to take your passport or
 documents from you for any reason.
- Bring an ID from your country to carry with you that can easily be replaced (University ID, residency card, drivers license). Passports are difficult and expensive to replace, and losing your passport can ruin your travel period plans.
- Establish a "do not lose it" discipline. Travelers are more likely to inadvertently lose their bags than to have them stolen. I have heard of students leaving passports under pillows, bags on the overhead rack on the bus, and documents in the taxi. Always take a look behind you before leaving any place or form of transport.
- When you are out and about, never casually or carelessly set down any small valuable item, such as a phone or wallet. Either hold it in your hand or keep it tucked away. At cafés, do not place your phone on the tabletop or purse on the back of the chair where it will be easy to snatch—keep phones and valuables in your front pocket. Make it a habit to be careful with your things; it will become second nature.
- Stay vigilant in crowds and steer clear of disturbances near you.
- Participants should use common sense, stay with a partner or friend, especially at night. It is recommended participants let a friend know where they are.
- Bicycle riders with helmets had an 85 percent reduction in their risk of head injury and an 88 percent reduction in their risk of brain injury. If you ride a bicycle in the US, wear a helmet.

- Check your email frequently for important information.
- Plan your flight accordingly: if your final destination is 5 hours away, make sure your flight arrives early in the day OR you have made a reservation at a hotel or hostel to stay overnight.
- Do not arrive late at night! You may not be able to get into your housing after 20:00.
- You must contact your CHI representative, to let them know when you will be arriving.
- You must log into wt.chinet.org to enter your flight information, as soon as you book your ticket.

Student and Exchange Visitor Information System: wt.chinet.org

To access <u>wt.chinet.org</u>, you need your family name as it appears on your DS-2019 form and your 11 digit DS number, starting with letter N

- You must log into wt.chinet.org to enter your flight information, as soon as you book your ticket.
- You are required to access **wt.chinet.org** within three days of arrival into the United States.
- You are required to access **wt.chinet.org**, every month following your initial check in, for the duration of your program to complete a monthly report.
- Failure to complete SEVIS check-ins may result in a participant's negative program status.

Arriving at a United States Airport

The following documents you MUST have in your possession and present to the U.S. immigration officials upon arrival in the U.S.:

- Valid passport
- DS-2019 Form, the original copy signed with blue ink. Do not accidently give your loved ones the original copy for safekeeping.
- I-901 SEVIS fee receipt
- Sponsor Letter
- J-1 Job Offer

Arrival Tips:

- The immigration officer will review all documents, validate, and place a stamp on your DS-2019 form and your passport. The officer will then return all validated documents to you, including the DS-2019 form.
- Use your "do not lose it" discipline; remember to collect all documents from the immigration officer. This is a place students often misplace documents. Students are nervous, excited and fail to check they have received everything back before leaving the area.
- Wait to check-in on social media or take a selfie until you check you have all your documents.
- You should have no problem entering the U.S. as long as you have all the proper documentation, cooperate and communicate respectfully with the U.S. immigration officers at the airport.

Traveling to your Final Destination

- Before you leave your home country, map out your trip. www.rome2rio.com is a great website for this
 research. Your CHI representative will send you exact instructions in a letter prior to your arrival.
 Check your email daily, it is very important.
- When estimating your arrival time please add extra time for waiting for baggage, eating, or missing a bus or train connection.
- Be sure to have a small amount of American currency for regional travel before leaving the airport. Do NOT accept rides from strangers at the airport!
- Plan accordingly, if arriving late at night, please stay in a hotel or hostel and travel in the morning. (You will not be able to get into your housing if arriving late at night.)

Arriving at your Final Destination | What do I need to do now?

- It is very important that you log into the SEVIS system within three days of your arrival. Log into **wt.chinet.org** or if you have no access to the web, call CHI for assistance at 1-800-432-4643. There are SERIOUS consequences if you do not validate your visa, beginning with a cancellation of your visa, so do it as soon as possible!
- Go to your employer; let them know you have arrived safely. They will provide you with your orientation/start date.
- 24 hours after entering the United States you will be required to retrieve a document on the internet called an I-94.
- Wait 5 business days after checking into SEVIS and report to the Social Security office to apply for a Social Security number.

I - 94

The I-94 Form is the Arrival / Departure Record that is issued by the immigration officer at the airport to all foreign visitors entering the United States. All I-94 records are created electronically and accessible online 24 hours after arrival.

Retrieval Tips:

- Wait 24 hours following your arrival in the US before you attempt to retrieve your I-94 number.
- Ensure that the computer you are using is connected to a printer (local library).
- Go to the https://i94.cbp.dhs.gov
- Enter the required information in all CAPITAL letters. Please make sure you enter your name exactly as it appears in your passport
- Click Submit
- You must print this document; it is a required document at Social Security

Applying for a Social Security Number

You must register with the local Social Security Office to get your card and number. YOU MUST WAIT TO RECEIVE YOUR "S" STATUS, before you apply for a Social Security card! This in most cases takes 5 business days from the day you first checked into SEVIS.

Required Documents:

- Valid passport
- DS-2019 Form, the original copy signed with blue ink. Do not accidently give your loved ones the
 original copy for safekeeping.
- I-901 SEVIS fee receipt
- J-1 Visa
- I 94 Form, printed from the internet at your local community library or employer.

Second Jobs

- CHI does not provide second jobs.
- Second jobs are possible. However, your responsibility is to your primary employer. It is the primary employer's participation in the Work & Travel program that has afforded you the opportunity to come to the United States.
- A second job may not conflict with your primary CHI position in anyway.
- If you are considering looking for a second job, please be reminded the employer must be approved by CHI for your safety.
- Failure to have any second job approved may result in a participant's negative program status.
- Your CHI representative will send you exact instructions in a letter prior to your arrival. Check your email daily, it is very important.

Health Insurance

It is required that all participants of Work & Travel obtain health insurance.

- Your health insurance provider will email your instructions to obtain your insurance card.
- Do not leave your home country without accessing the health insurance website and printing your card.
- In the United States, doctors and hospitals are in different buildings. Doctors generally have offices away from the hospital or work at an urgent care facility or clinic.
- For a basic illness, you will go to a doctor's office, urgent care facility or clinic, pay \$100 and your insurance will cover any costs incurred after \$100.
- For a serious emergency, you will go to the hospital or emergency center, pay \$350 and your insurance will cover any costs incurred after \$350.
- There is limited coverage for dental emergencies. Please visit your primary care doctor and dentist in your home country before traveling to the United States.
- Please contact your CHI representative to report any illness or emergency you may have, so they can provide assistance.


Know the Law

• In the United States, you must be at least 21 years of age to purchase, possess or consume alcoholic beverages. Underage drinking is illegal and can have severe consequences for young people who drink and for adults who provide alcoholic beverages to those under 21.



Beach Mart, Inc. - Outer Banks of North Carolina

Welcome to Beach Mart and the Outer Banks of North Carolina. The Outer Banks is known for its quiet and relaxing atmosphere. If you are looking for nightlife and big city atmosphere, this is not the place for you.



The pay is \$10.00
per hour. You will
be assigned to a
location and
housing when you
arrive. Beach Mart
has store locations
in Nags Head, Kitty
Hawk, Kill Devil
Hills, Corolla, Duck,
Avon, Buxton and
Hatteras.



BEACH MART, INC. LOCATIONS

Store #1

Beach Mart, Inc. 4116 N Croatan Highway Kitty Hawk, NC 27949

Store#2

Beach Mart, Inc. 3022 S Croatan Hwy. Pirate's Quay Shopping Ctr. Nags Head, NC 27959

Store #3

Beach Mart, Inc. 1405 S Croatan Highway Kill Devil Hills, NC 27948

Store #4

Beach Mart, Inc. 818 Ocean Trail Corolla, NC 27927

Store #5

Beach Mart, Inc. 2907 S Croatan Highway Nags Head, NC 27959

Store #6

Beach Mart, Inc. 100 E Forbes St. Nags Head, NC 27959

Store #8

Beach Mart, Inc. 1188 Duck Road Duck, NC 27949

Store #9

Beach Mart, Inc. T/A Just For the Beach Outlet 6902 S Virginia Dare Trail Nags Head, NC 27959

Store #10

Beach Mart, Inc. 57937 NC 12 Highway Hatteras, NC 27943

Store #11

Beach Mart, Inc. 7107 S Croatan Highway Nags Head, NC 27959

Store #12

Beach Mart, Inc. 501 Hunt Club Drive Unit 4 Corolla, NC 27927

Store #13

Beach Mart, Inc. T/A Just For the Beach Outlet 790-C Ocean Trail Timbuck II Plaza Corolla, NC 27927

Store #14

Beach Mart, Inc. 610 Currituck Clubhouse Drive Corolla, NC 27927

Store #15

Beach Mart, Inc. T/A Ocean Drive 807C Ocean Trail Monteray Plaza Corolla, NC 27927

Store #16

Beach Mart, Inc. 40494 NC 12 Highway Avon, NC 27915

Store #17

Beach Mart, Inc. 46898 NC 12 Highway Buxton, NC 27920

Store #18

Beach Mart, Inc. T/A Just For the Beach Outlet 813 Ocean Trail Monteray Plaza Corolla, NC 27927

Store #19

Beach Mart, Inc. 813D Ocean Trail Monteray Plaza Corolla, NC 27927

Store #21

Beach Mart, Inc. 41934 NC Highway 12 Suite 10 B & C Avon, NC 27915

Store #22

Beach Mart Inc. 1159 Austin St UNIT D Corolla, NC 27927

Paradise Fun Park

3300 N. Croatan Hwy. Kitty Hawk, NC 27948

Corolla Adventure Golf

810 Ocean Trail Corolla, NC 27927

Pirates Island Golf

1159 Austin Street Corolla, NC 27927

OB Gas & Convenience

814 Ocean Trail Corolla, NC 27927

WAREHOUSE (Unmanned)

Beach Mart, Inc. 605 W. Lake Drive Kill Devil Hills, NC 27948

Beach Mart Main Office

2229 S. Croatan Highway Nags Head, NC 27959