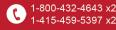


255 West End Avenue San Rafael, CA 94901 USA



chiwt@chinet.org



Job Description

EMPLOYER INFORMATION

Employer Name: Northern Hospitality Group

DBA: Denali Park Salmon Bake & Other Locations

Type of Business: Restaurant

Job location: 248.3 George Parks Highway

Location type: National Park

City: Healy State: AK Zip: 99743

Website: www.denaliparksalmonbake.com

Why choose us?

Denali Visions is an independently owned local business right outside Denali National Park that focuses on ensuring our employees have a great Alaskan experience. Denali Visions 3000 encompasses several restaurants & a hotel. Our employees have a great opportunity to get a second job if desired, participate in local activities hosted by our neighboring tour companies at a discounted rate and meet new friends from around the world. In Denali Visions 3000 restaurants we emphasis on its high quality menu items, a large selection of spirits & craft beers, nightly entertainment and outstanding customer service.

Cultural exchange activities

Our team will hosts trips to Fairbanks, movie night, craft night, guided hikes into the park, and employee BBQ's & softball. The Denali Park Salmon Bake hosts a J1 dance party every Wednesday night. The neighboring tour companies offer discounted tours & expeditions to all local employees. Some tours are rafting trips down the Nenana River, atv rides, flight seeing tours of Denali, husky homestead dog sled demonstrations and tour etc.

Position

Job title: 49th State Brewing Co.- Busser, Server Assistant - Late Arrival

Job prerequisites: Must be 21yrs or older.

Advanced english speaking and comprehension skills required

Job description: This is a great entry-level position to gain restaurant experience. This is a fast paced position,

where you will earn good tips if you work hard, have a positive attitude and are a team player. You will be responsible for clearing quest tables and re-setting them. You will also be

support for the wait staff. Additional tasks may be assigned by your manager. Job

Requirements: Must be 21 years or older to apply. Some experience in positions involving customer service or food and beverage service is preferred. Must be able to lift 50lbs and stand on your feet for the duration of your shift. This is a multi-floor establishment and you

will be required to climb stairs.

English level required: Advanced Hourly wage (before taxes): 10.34

Wage comments:

Position ID: 14095

Position Information

Tips: yes

Bonus comments:



- 255 West End Avenue San Rafael, CA 94901 USA
- 1-800-432-4643 x2 1-415-459-5397 x2
- chiwt@chinet.org
- wt.chinet.org

Job Description

Estimated hours per day: 4-8 Number of days per week: 4-5

Overtime: No

Overtime details:

Earliest start date: 5/21/2021 Latest start date: 5/25/2021 Earliest end date: 9/15/2021 Latest end date: 9/25/2021

Is the employer willing to hire couples? $\,\,\text{No}$

Is the employer willing to hire group of $\,\gamma_{eS}$

friends?

Meals? Yes

Meals details: Employee Meal Plan available at a subsidized price. Meals are not free.

Is a drug test required? No

Drug test comments:

Is employer interview required? No

Employer interview details:

Do students complete an additional γ_{es}

application upon arrival?

Possibility to find a second job in the area Yes

Second jobs require you to contact CHI at chiwt@chinet.org or 1-800-432-4643 to receive the required form. The new potential employer will need to complete it. Both you and the employer will need to sign and return it to CHI for approval. You can work with a new secondary employer ONLY AFTER you have received written authorization from CHI.

Additional comments regarding second job: If they perform well in their first job we will offer a 2nd job to them.

When will work begin? Within a day or two of arrival.

Arrival Instructions: Please see Welcome Letter.

Is training required? Yes

Conditions of training: Paid training. Hours may be below 32 hours weekly during the initial training period

Is there possibility to change positions? No

Uniform required? Yes

Does employer provide uniform? No

Cost of uniform: \$20.00

Is uniform refundable? Yes

Uniform provided details: Shirt will be available for purchase.

Do students need to purchase specific γ_{eS}

clothes or footwear?

If so, details for clothing: You must bring non-slip, closed-toe and heel shoes, and black slacks. No jeans. Hair must be

pulled back at all times and clean. No visible tattoos. Ear piercing only & no more than two piercings per ear. Good hygiene must be maintained, including daily showering, use of

deodorant and laundered clothes.

Grooming: Hair must be pulled back at all times and clean. No visible tattoos. Ear piercing only & no

more than two piercings per ear. Good hygiene must be maintained, including daily

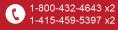
showering, use of deodorant and laundered clothes.

Important points of job: Job Requirements: Must be 21 years or older to apply. Some experience in positions

involving customer service or food and beverage service is preferred. Must be able to lift



255 West End Avenue San Rafael, CA 94901 USA



chiwt@chinet.org



Job Description

50lbs and stand on your feet for the duration of your shift. This is a multi-floor establishment and you will be required to climb stairs.

Additional position information: We are looking for hard-working, detail-oriented, fast-paced, quick learning, fun-loving individuals who want to spend their summer in Denali, Alaska. This establishment is a nonsmoking business. Only non-smokers, please. Must have previous work experience. You also must be willing to do additional tasks as assigned by your managers. Employer guarantees a minimum of 32 hours a week.











Job Description

Housing Information

Housing name: Denali Park Salmon Bake

Housing address:

City:

Phone: Fax:

Contact:

Email:

Website: www.denaliparksalmonbake.com

Housing assisted by: Employer

Is student required to sign a separate $~\gamma_{\text{eS}}$

housing contract?

If so, contract details: Will provide it when arrival.

Type of housing: Dormitory

Number of people to a room: 2

Bedrooms: 2

Bath: 1

Cost Type: Week
Cost Amount: \$91.00

Cost Details \$182 biweekly

Is housing cost deducted from paycheck? Yes

Is housing deposit required? Yes

Deposit amount: \$200

Housing deposit due date: arrival

Instructions for deposit payment: Upon arrival as a check or money order. The employer is willing to deduct from the first

paycheck for students.

Is housing deposit refundable? Yes

Conditions for deposit refund: Must leave the room in the matter they received it. Must stay until contract end date. Room

Inspection mandatory.

Utilities included: Yes

If so, utilities details: Electricity, Water, Garbage, Wifi, Transportation to and from work, simple continental breakfast,

use of a rec ("recreation") room.

Utilities estimated cost per month:

Is the housing mandatory? Yes

Can students find alternative housing $\ \ NO$

during their stay?

Method of transportation from housing to EmployerProvides

work site:

Transportation details: Shuttle service provided for employees.

Additional housing features: Employees live in dormitory-style housing with access to hot showers, bathrooms, internet, rec


room, transportation to work and basic continental breakfast included. Basic accommodations in Atco style housing. The bathhouse is in the adjacent building. Not attached to rooms.

Comments: From airport take train or shuttle to Denali Park & a local shuttle will get you to housing.

Note: If there are two people dating, they will not be able to be housed together.



255 West End Avenue San Rafael, CA 94901 USA







Job Description

Location Area Information

Location type: National Park

Location of work site best described as: Rural, National Park Area.

Location details: Denali National Park and Preserve surrounds Mt. McKinley (the largest mountain in North

America) with over 5 million acres of wilderness. The Park is a natural home for dozens of wildlife species including Dall Sheep, Grizzly Bear, Black Bear, Wolf, Fox, Beaver, Moose, and

Caribou.

The Park is located 120 miles south of Fairbanks and 240 miles north of Anchorage on the George Parks Highway. There are very few towns or facilities between these two major cities,

and therefore, the Park area is somewhat isolated.

Lodges, restaurants, gift shops, gas stations, convenience stores, and various other visitor-related services can be found spread out within a few miles of the Park entrance road. But with

5,000 visitors and 1,000 employees in the Park area each day.

Local activities include hiking and camping in and around the Park, wildlife viewing, flight-seeing, jet boating, fishing, golfing, photography, river rafting, and the Park Service shuttle bus

tours.

Average daily temperature: Summer: High 72F (22C); Low 45F (7C) Community or regional website: Do a Google search - tons of websites

Nearest cities: Fairbanks

Distance to nearest cities: 121 miles (195K) / population: 32,312

What to wear: Summer: Light and warm clothing, shorts, t-shirts, jacket

Available public transportation: ---

Public transportation access: Tour buses

Accessible amenities (by walking or public transportation)

Food market: Yes

Shopping mall: No

Post office: Yes

Movie theater: No

Restaurants: Yes

Fitness center: No

Laundry: Yes

Internet café: Yes

Public library: No



255 West End Avenue San Rafael, CA 94901 USA







Job Description

Suggested Travel Information

Nearest international airport: Anchorage International Airport (ANC) or Fairbanks International Airport (FAI)

Nearest airport:

Transportation from airport to employer Third party shuttle or train

and / or housing:

Nearest bus station (to the airport):

Bus information (web site): alaskashuttle.com

Nearest train information (to the airport):

Train information (web site): alaskarailroad.com

If participant arrives after hours suggested, Bent Prop Hostel

overnight accomodation:

Cost per night: \$30 (estimated)

Transportation to overnight accomodation:

Transportations cost:

Travel Instructions: Please see the Arrival Instructions Letter.

Social Security Information

Does the company require students to have $\ \ NO$

Social Security number before arriving to

the work place?

application assistance?

If so, details: Students are to apply for SS cards prior to arriving in Denali when they first arrive in

Anchorage.

Where is the closest Social Security office? Anchorage or Fairbanks

How far is the Social Security office from the

work place?

Specific instructions: Employer requires you to apply for your Social Security card in Anchorage or Fairbanks when

you land. Anchorage Social Security Office: ROOM A11, 222 W 8TH AVE, ANCHORAGE, AK 99513 - 5.5 miles (8.9K) from Anchorage International Airport). Fairbanks Social Security Office: RM 138, 101 12TH AVENUE, FAIRBANKS, AK 99701 - 5.8 miles (9.3K) from Fairbanks International Airport. Both Social Security Offices Hours: Mon-Tues 9am-3pm; Wed 9am-12pm; Thurs-Fri 9am-3pm. Do not travel to your employer without your Social Security receipt that you applied. You must validate yourself in SEVIS immediately upon arrival in the

USA. Please see the Arrival Instructions Letter for more information.

CULTURAL HOMESTAY INTERNATIONAL



Welcome Letter

WORK & TRAVEL

Dear Student,

Hello and Welcome! We are so happy that you will be visiting our country. Work & Travel can be difficult, especially in the beginning, but we believe you will find your experience rewarding and unforgettable. CHI is here to help! Please read carefully through this Welcome Letter.

My name is Michelle Riaz. I am the Regional Manager for the New England Region for Cultural Homestay International (CHI). My team and I will be happy to answer any questions you might have and we will also be available throughout your stay to assist with any problems that may occur. Please remember to check your email daily for important communications.

You must stay in contact with your CHI representative.

Have the best summer of your life!

Warm Travel Wishes,



Please read the CHI Student Handbook, which you should have received at orientation or from your student agency. You are responsible for following all rules in this handbook. The rules are in place for your health, safety, and welfare. Failure to follow the rules may result in a participant's negative program status.

Be Prepared

- Make photocopies of important documents and leave a copy with loved ones.
- Back up your digital photos, in case your phone is stolen or broken.
- Leave things you could not bear to lose at home.
- Bring your welcome letter, your important documents, two extra sets of clothes and your necessary medicine in your carry on luggage. Checked luggage is often lost. The airline will deliver your bag to your US housing or employer once found, but it could take 3 or 4 days.
- *If your luggage is lost, send it to your employers address to ensure delivery.

You are required to bring \$1000 with you from your country. We recommend you bring \$1200. The first few weeks of Work & Travel you will need these funds to establish yourself in a new country. You will need to pay your housing deposit, pay a week or two of rent, buy a sim card, purchase pillows, sheets, and blankets, food, uniforms, a bicycle, or have transportation money. It takes a few weeks to start working, be trained, become integrated into the schedule and get your first paycheck. You will be nervous and out of money when your first paycheck arrives. Be prepared, you are moving to another country.

Be Safe

- Exercise adequate discretion, stay aware of your belongings, and avoid putting yourself into risky situations (such as unlit, deserted areas at night).
- Open a bank account, on the first day you check into your US housing, to keep the recommended \$1200 you brought from your country safe and secure. You will need this money. Never keep large amounts of money in your student housing no matter how much your trust your roommates.
- Once in the United States, never carry large amounts of money. You will have a debit card from the bank, if lost, this can always be cancelled. Do not give your PIN (personal identification number) to anyone. If you lose your cash, it can not be replaced.
- Once in the United States, never carry your important documents or valuables to work. Keep your documents, including passport, safely hidden in your room. Never give your passport or documents to anyone (such as a landlord or employer) to keep. It is illegal for anyone to take your passport or documents from you for any reason.
- Bring an ID from your country to carry with you that can easily be replaced (University ID, residency card, drivers license). Passports are difficult and expensive to replace, and losing your passport can ruin your travel period plans.
- Establish a "do not lose it" discipline. Travelers are more likely to inadvertently lose their bags than to have them stolen. I have heard of students leaving passports under pillows, bags on the overhead rack on the bus, and documents in the taxi. Always take a look behind you before leaving any place or form of transport.
- When you are out and about, never casually or carelessly set down any small valuable item, such as a phone or wallet. Either hold it in your hand or keep it tucked away. At cafés, do not place your phone on the tabletop or purse on the back of the chair where it will be easy to snatch keep phones and valuables in your front pocket. Make it a habit to be careful with your things; it will become second nature.
- Stay vigilant in crowds and steer clear of disturbances near you.
- Participants should use common sense, stay with a partner or friend, especially at night. It is recommended participants let a friend know where they are.
- Bicycle riders with helmets had an 85 percent reduction in their risk of head injury and an 88 percent reduction in their risk of brain injury. If you ride a bicycle in the US, wear a helmet.

- Check your email frequently for important information.
- Plan your flight accordingly: if your final destination is 5 hours away, make sure your flight arrives early in the day OR you have made a reservation at a hotel or hostel to stay overnight.
- Do not arrive late at night! You may not be able to get into your housing after 20:00.
- You must contact your CHI representative, to let them know when you will be arriving.
- You must log into www.sevis.org to enter your flight information, as soon as you book your ticket.

Student and Exchange Visitor Information System | wt.chinet.org

To access wt.chinet.org , you need your family name as it appears on your DS-2019 form and your 11 digit DS number, starting with letter N

- You must log into wt.chinet.org to enter your flight information, as soon as you book your ticket.
- You are required to access wt.chinet.org within three days of arrival into the United States.
- You are required to access wt.chinet.org, every month following your initial check in, for the duration of your program to complete a monthly report.
- Failure to complete SEVIS check-ins, may result in a participant's negative program status.

Arriving at a United States Airport

The following documents you MUST have in your possession and present to the U.S. immigration officials upon arrival in the U.S.:

- Valid passport
- DS-2019 Form, the original copy signed with blue ink. Do not accidently give your loved ones the original copy for safekeeping.
- I-901 SEVIS fee receipt
- J-1 Visa
- Job Offer
- Sponsor Letter

Arrival Tips:

- The immigration officer will review all documents, validate, and place a stamp on your DS-2019 form and your passport. The officer will then return all validated documents to you, including the DS-2019 form.
- Use your "do not lose it" discipline, remember to collect all documents from the immigration officer. This is a place students often misplace documents. Students are nervous, excited and fail to check they have received everything back before leaving the area.
- Wait to check-in on social media or take a selfie until you check you have all your documents.
- You should have no problem entering the U.S. as long as you have all the proper documentation, cooperate and communicate respectfully with the U.S. immigration officers at the airport.

Traveling to your Final Destination

- Before you leave your home country map out your trip. www.rome2rio.com is a great website for this
 research. Your CHI representative will send you exact instructions in a letter prior to your arrival.
 Check your email daily, it is very important.
- When estimating your arrival time please add extra time for waiting for baggage, eating, or missing a bus or train connection.
- Be sure to have a small amount of American currency for regional travel before leaving the airport. Do NOT accept rides from strangers at the airport!
- Plan accordingly, if arriving late at night, please stay in a hotel or hostel and travel in the morning. (You will not be able to get into your housing if arriving late at night.)

Arriving at your Final Destination | What do I need to do now?

- It is very important that you log into the SEVIS system within three days of your arrival. Log into www.sevis.org or if you have no access to the web, call CHI for assistance at 1-800-432-4643. There are SERIOUS consequences if you do not validate your visa, beginning with a cancellation of your visa, so do it as soon as possible!
- Go to your employer, let them know you have arrived safely. They will provide you with your orientation/start date.
- 24 hours after entering the United States you will be required to retrieve a document on the internet called an I-94.
- Wait 5 business days after checking into SEVIS and report to the Social Security office to apply for a Social Security number.

I - 94

The I-94 Form is the Arrival / Departure Record that is issued by the immigration officer at the airport to all foreign visitors entering the United States. All I-94 records are created electronically and accessible online 24 hours after arrival.

Retrieval Tips:

- Wait 24 hours following your arrival in the US before you attempt to retrieve your I-94 number.
- Ensure that the computer you are using is connected to a printer (local library).
- Go to the https://i94.cbp.dhs.gov
- Enter the required information in all CAPITAL letters. Please make sure you enter your name exactly as it appears in your passport
- Click Submit
- You must print this document, it is a required document at Social Security

Applying for a Social Security Number

You must register with the local Social Security Office to get your card and number. YOU MUST WAIT TO RECEIVE YOUR S STATUS, before you apply for a Social Security card! This in most cases, takes 5 business days from the day you first checked into SEVIS.

Required Documents:

- Valid passport
- DS-2019 Form, the original copy signed with blue ink. Do not accidently give your loved ones the
 original copy for safekeeping.
- I-901 SEVIS fee receipt
- J-1 Visa
- I 94 Form, printed from the internet at your local community library or employer.

Second Jobs

- CHI does not provide second jobs.
- Second jobs are possible. However, your responsibility is to your primary employer. It is the primary employers participation in the Work & Travel program that has afforded you the opportunity to come to the United States.
- A second job may not conflict with your primary CHI position in anyway.
- If you are considering looking for a second job, please be reminded the employer must be approved by CHI for your safety.
- Failure to have any second job approved may result in a participant's negative program status.
- Your CHI representative will send you exact instructions in a letter prior to your arrival. Check your email daily, it is very important.

Health Insurance

It is required that all participants of Work & Travel obtain health insurance.

- Your health insurance provider will email your instructions to obtain your insurance card.
- Do not leave your home country without accessing the health insurance website and printing your card.
- In the United States, doctors and hospitals are in different buildings. Doctors generally have offices away from the hospital or work at an urgent care facility or clinic.
- For a basic illness, you will go to a doctors office, urgent care facility or clinic, pay \$100 and your insurance will cover any costs incurred after \$100.
- For a serious emergency, you will go to the hospital or emergency center, pay \$350 and your insurance will cover any costs incurred after \$350.
- There is limited coverage for dental emergencies. Please visit your primary care doctor and dentist in your home country before traveling to the United States.
- Please contact your CHI representative to report any illness or emergency you may have, so they can provide assistance.

Know the Law

• In the United States, you must be at least 21 years of age to purchase, possess or consume alcoholic beverages. Underage drinking is illegal and can have severe consequences for young people who drink and for adults who provide alcoholic beverages to those under 21.